The School District of Osceola County Monthly Financial Report 07/31/2020



The School District of Osceola County			Fund Types							
Governmental Balance Sheet	Account									
For the Fiscal Year through 07/31/2020	Number	General	Debt Service	Capital Projects	School Nutrition	Other Federal	CARES Act	Health Insurance	Casualty Loss	Total
		1XX	2XX	3XX	41X	42X	44X	711	712	
ASSETS										
Cash and Cash Equivalents	1110	27,811,243.38	999,496.78	108,694,051.24	10,172,501.32	834,379.09	17,693.69	6,963,404.75	1,809,389.16	157,302,159.41
Investments	1160	60,765,233.48	23,600,085.17	158,230,525.10	0.00	0.00	0.00	12,677.56	0.00	242,608,521.31
Taxes Receivable	1120	0.00	0.00	0.00	0.00	0.00	0.00	0.00	0.00	0.00
Accounts Receivable	1130	19,025.75	0.00	179,062.00	5,579.57	48,720.25	0.00	0.00	0.00	252,387.57
Interest Receivable	1170	0.00	0.00	0.00	0.00	0.00	0.00	0.00	0.00	0.00
Due from Reinsurer	1180	0.00	0.00	0.00	0.00	0.00	0.00	0.00	0.00	0.00
Deposits Receivable	1210	0.00	0.00	0.00	0.00	0.00	0.00	0.00	0.00	0.00
Due from Other Funds	1140	1,776,176.76	0.00	0.00	0.00	0.00	0.00	1,142,000.00	0.00	2,918,176.76
Due from Other Agencies	1220	1,055,022.14	0.00	0.00	400,980.13	324,048.64	0.00	0.00	0.00	1,780,050.91
Inventory	1150	2,938,947.85	0.00	0.00	1,550,526.06	983,311.83	0.00	0.00	0.00	5,472,785.74
Prepaid Items	1230	0.00	0.00	0.00	0.00	0.00	0.00	0.00	1,870,149.67	1,870,149.67
Capital Assets	1300	0.00	0.00	0.00	0.00	0.00	0.00	3,294,832.92	0.00	3,294,832.92
Total Assets		94,365,649.36	24,599,581.95	267,103,638.34	12,129,587.08	2,190,459.81	17,693.69	11,412,915.23	3,679,538.83	415,499,064.29
LIABILITIES AND FUND BALANCES										
LIABILITIES										
Salaries and Benefits Payable	2110	0.00	0.00	0.00	903.19	30,332.26	0.00	0.00	0.00	31,235.45
Payroll Deductions and Withholdings	2170	262,387.67	0.00	0.00	0.00	15,058.19	0.00	0.00	0.00	277,445.86
Accounts Payable	2120	27,406.19	0.00	0.00	0.00	295,002.00	0.00	0.00	0.00	322,408.19
Judgments Payable	2130	0.00	0.00	0.00	0.00	0.00	0.00	0.00	0.00	0.00
Construction Contracts Payable	2140	0.00	0.00	4,707,194.10	0.00	0.00	0.00	0.00	0.00	4,707,194.10
Construction Contracts Payable-Retained	2150	0.00	0.00	0.00	0.00	0.00	0.00	0.00	0.00	0.00
Matured Interest Payable	2190	0.00	0.00	0.00	0.00	0.00	0.00	0.00	0.00	0.00
Due to Fiscal Agent	2240	0.00	0.00	0.00	0.00	0.00	0.00	0.00	0.00	0.00
Sales Tax Payable	2260	307.12	0.00	0.00	0.00	0.00	0.00	0.00	0.00	307.12
Estimated Liability Self Insurance	2270	0.00	0.00	0.00	0.00	0.00	0.00	5,364,000.00	665,497.31	6,029,497.31
Accrued Interest Payable	2210	0.00	793.80	0.00	0.00	0.00	0.00	0.00	0.00	793.80
Deposits Payable	2220	0.00	0.00	0.00	0.00	0.00	0.00	0.00	0.00	0.00
Due to Other Agencies	2230	411,916.28	0.00	0.00	26,196.41	89,398.33	17,693.69	0.00	0.00	545,204.71
Due to Other Funds	2160	926.74	0.00	14,521.55	10.00	1,760,669.03	0.00	528,179.98	0.00	2,304,307.30
Deferred Revenue	2410	30,962.34	0.00	0.00	120,022.16	0.00	0.00	0.00	0.00	150,984.50
Total Liabilities		733,906.34	793.80	4,721,715.65	147,131.76	2,190,459.81	17,693.69	5,892,179.98	665,497.31	14,369,378.34
FUND BALANCES										
Total Fund Balances	2700	93,631,743.02	24,598,788.15	262,381,922.69	11,982,455.32	0.00	0.00	5,520,735.25	3,014,041.52	401,129,685.95
Total Liabilities and Fund Balances		94,365,649.36	24,599,581.95	267,103,638.34	12,129,587.08	2,190,459.81	17,693.69	11,412,915.23	3,679,538.83	415,499,064.29

The School District of Osceola County								
Revenue & Expenditures - Budget And Actual	Account	Budgeted	Amounts	Actual	Percentage of			
For the Fiscal Year through 07/31/2020	Number	Original	Current	Amounts	Current Budget			
REVENUE								
Federal Direct	3100	495,000.00	495,000.00	0.00	0.00%			
Federal Through State	3200	2,000,000.00	2,000,000.00	0.00	0.00%			
State Sources	3300	387,299,423.00	387,299,423.00	31,847,919.26	8.22%			
Local Sources	3400	158,780,813.64	158,780,813.64	418,190.96	0.26%			
Total Revenues		548,575,236.64	548,575,236.64	32,266,110.22	5.88%			
EXPENDITURES								
Current:								
Instruction	5000	393,169,941.85	393,169,941.85	9,347,005.73	2.38%			
Pupil Personnel Services	6100	28,013,934.82	28,013,934.82	404,039.77	1.44%			
Instructional Media Services	6200	5,035,972.64	5,035,972.64	41,942.40	0.83%			
Instruction and Curriculum Development Services	6300	15,759,280.09	15,759,280.09	383,026.69	2.43%			
Instructional Staff Training Services	6400	7,284,920.54	7,284,920.54	71,983.43	0.99%			
Instruction Related Technology	6500	4,879,849.19	4,879,849.19	325,538.15	6.67%			
Board	7100	1,297,603.93	1,297,603.93	9,288.65	0.72%			
General Administration	7200	1,891,261.14	1,891,261.14	167,507.78	8.86%			
School Administration	7300	25,931,455.08	25,931,455.08	1,444,257.13	5.57%			
Facilities Acquisition and Construction	7400	11,658,621.14	11,658,621.14	365,152.86	3.13%			
Fiscal Services	7500	2,420,539.81	2,420,539.81	191,002.27	7.89%			
Food Services	7600	5,835.22	5,835.22	492.46	8.44%			
Central Services	7700	8,462,321.44	8,462,321.44	834,439.52	9.86%			
Pupil Transportation Services	7800	24,974,345.90	24,974,345.90	479,679.43	1.92%			
Operation of Plant	7900	41,071,315.03	41,071,315.03	1,471,316.18	3.58%			
Maintenance of Plant	8100	10,931,475.00	10,931,475.00	517,788.96	4.74%			
Administrative Tech Services	8200	4,802,540.17	4,802,540.17	275,328.50	5.73%			
Community Services	9100	3,824,486.03	3,824,486.03	249,920.26	6.53%			
Debt Service	9200	0.00	0.00	0.00				
Total Expenditures		591,415,699.02	591,415,699.02	16,579,710.17	2.80%			
Excess (Deficiency) of Revenues Over (Under) Expenditures		(42,840,462.38)	(42,840,462.38)	15,686,400.05				
OTHER FINANCING SOURCES (USES)								
Long-term Debt Proceeds, Sales of Capital Assets, & Loss Recoveries		125,000.00	125,000.00	0.00				
Transfers In	3600	23,030,390.00	23,030,390.00	0.00				
Transfers Out	9700	0.00	0.00	0.00				
Total Other Financing Sources (Uses)		23,155,390.00	23,155,390.00	0.00				
Net Change in Fund Balances		(19,685,072.38)	(19,685,072.38)	15,686,400.05				
Fund Balances, Prior Year	2800	77,945,342.97	77,945,342.97	77,945,342.97				
Adjustment to Fund Balances	2891			•				
Fund Balances, Current Year	2700	58,260,270.59	58,260,270.59	93,631,743.02				

	[Debt Service Fund					
The School District of Osceola County							
Revenue & Expenditures - Budget And Actual	Account	Budgeted	Amounts	Actual	Percentage of		
For the Fiscal Year through 07/31/2020	Number	Original	Current	Amounts	Current Budget		
REVENUE							
Federal Direct	3100	2,210,409.00	2,210,409.00	0.00	0.00%		
Federal Through State	3200	0.00	0.00	0.00			
State Sources	3300	704,067.20	704,067.20	0.00	0.00%		
Local Sources	3400	1,028,794.32	1,028,794.32	0.00	0.00%		
Total Revenues		3,943,270.52	3,943,270.52	0.00	0.00%		
EXPENDITURES							
Current:							
Instruction	5000	0.00	0.00	0.00			
Pupil Personnel Services	6100	0.00	0.00	0.00			
Instructional Media Services	6200	0.00	0.00	0.00			
Instruction and Curriculum Development Services	6300	0.00	0.00	0.00			
Instructional Staff Training Services	6400	0.00	0.00	0.00			
Instruction Related Technology	6500	0.00	0.00	0.00			
Board	7100	0.00	0.00	0.00			
General Administration	7200	0.00	0.00	0.00			
School Administration	7300	0.00	0.00	0.00			
Facilities Acquisition and Construction	7400	0.00	0.00	0.00			
Fiscal Services	7500	0.00	0.00	0.00			
Food Services	7600	0.00	0.00	0.00			
Central Services	7700	0.00	0.00	0.00			
Pupil Transportation Services	7800	0.00	0.00	0.00			
Operation of Plant	7900	0.00	0.00	0.00			
Maintenance of Plant	8100	0.00	0.00	0.00			
Administrative Tech Services	8200	0.00	0.00	0.00			
Community Services	9100	0.00	0.00	0.00			
Debt Service	9200	31,274,058.67	31,274,058.67	0.00	0.00%		
Total Expenditures		31,274,058.67	31,274,058.67	0.00	0.00%		
Excess (Deficiency) of Revenues Over (Under) Expenditures		(27,330,788.15)	(27,330,788.15)	0.00			
OTHER FINANCING SOURCES (USES)							
Long-term Debt Proceeds, Sales of Capital Assets, & Loss Recoveries		0.00	0.00	0.00			
Payment to Escrow Agent	9276	0.00	0.00	0.00			
Transfers In	3600	29,628,122.40	29,628,122.40	0.00			
Transfers Out	9700	0.00	0.00	0.00			
Total Other Financing Sources (Uses)		29,628,122.40	29,628,122.40	0.00			
Net Change in Fund Balances		2,297,334.25	2,297,334.25	0.00			
Fund Balances, Prior Year	2800	24,598,788.15	24,598,788.15	24,598,788.15			
Adjustment to Fund Balances	2891						
Fund Balances, Current Year	2700	26,896,122.40	26,896,122.40	24,598,788.15			

	ĺ	Capital Projects Fund				
The School District of Osceola County						
Revenue & Expenditures - Budget And Actual	Account	Budgeted	Amounts	Actual	Percentage of	
For the Fiscal Year through 07/31/2020	Number	Original	Current	Amounts	Current Budget	
REVENUE						
Federal Direct	3100	0.00	0.00	0.00		
Federal Through State	3200	0.00	0.00	0.00		
State Sources	3300	8,399,013.00	8,399,013.00	0.00	0.00%	
Local Sources	3400	142,940,454.00	142,940,454.00	1,430,811.75	1.00%	
Total Revenues		151,339,467.00	151,339,467.00	1,430,811.75	0.95%	
EXPENDITURES						
Current:						
Instruction	5000	0.00	0.00	0.00		
Pupil Personnel Services	6100	0.00	0.00	0.00		
Instructional Media Services	6200	0.00	0.00	0.00		
Instruction and Curriculum Development Services	6300	0.00	0.00	0.00		
Instructional Staff Training Services	6400	0.00	0.00	0.00		
Instruction Related Technology	6500	0.00	0.00	0.00		
Board	7100	0.00	0.00	0.00		
General Administration	7200	0.00	0.00	0.00		
School Administration	7300	0.00	0.00	0.00		
Facilities Acquisition and Construction	7400	224,280,143.19	224,280,143.19	0.00	0.00%	
Fiscal Services	7500	0.00	0.00	0.00		
Food Services	7600	0.00	0.00	0.00		
Central Services	7700	0.00	0.00	0.00		
Pupil Transportation Services	7800	0.00	0.00	0.00		
Operation of Plant	7900	0.00	0.00	0.00		
Maintenance of Plant	8100	0.00	0.00	0.00		
Administrative Tech Services	8200	0.00	0.00	0.00		
Community Services	9100	0.00	0.00	0.00		
Debt Service	9200	0.00	0.00	0.00		
Total Expenditures		224,280,143.19	224,280,143.19	0.00	0.00%	
Excess (Deficiency) of Revenues Over (Under) Expenditures		(72,940,676.19)	(72,940,676.19)	1,430,811.75		
OTHER FINANCING SOURCES (USES)						
Long-term Debt Proceeds, Sales of Capital Assets, & Loss Recoverie	3700	0.00	0.00	0.00		
Transfers In	3600	0.00	0.00	0.00		
Transfers Out	9700	(52,658,512.40)	(52,658,512.40)	0.00		
Total Other Financing Sources (Uses)		(52,658,512.40)	(52,658,512.40)	0.00		
Net Change in Fund Balances		(125,599,188.59)	(125,599,188.59)	1,430,811.75		
Fund Balances, Prior Year	2800	260,951,110.94	260,951,110.94	260,951,110.94		
Adjustment to Fund Balances	2891					
Fund Balances, Current Year	2700	135,351,922.35	135,351,922.35	262,381,922.69		

		School Nutrition Services			
The School District of Osceola County					
Revenue & Expenditures - Budget And Actual	Account	Budgeted	Amounts	Actual	Percentage of
For the Fiscal Year through 07/31/2020	Number	Original	Current	Amounts	Current Budget
REVENUE					
Federal Direct	3100	0.00	0.00	0.00	
Federal Through State	3200	32,125,402.00	32,125,402.00	0.00	0.00%
State Sources	3300	450,000.00	450,000.00	0.00	0.00%
Local Sources	3400	1,599,341.00	1,599,341.00	3,001.99	0.19%
Total Revenues		34,174,743.00	34,174,743.00	3,001.99	0.01%
EXPENDITURES					
Current:					
Instruction	5000	0.00	0.00	0.00	
Pupil Personnel Services	6100	0.00	0.00	0.00	
Instructional Media Services	6200	0.00	0.00	0.00	
Instruction and Curriculum Development Services	6300	0.00	0.00	0.00	
Instructional Staff Training Services	6400	0.00	0.00	0.00	
Instruction Related Technology	6500	0.00	0.00	0.00	
Board	7100	0.00	0.00	0.00	
General Administration	7200	0.00	0.00	0.00	
School Administration	7300	0.00	0.00	0.00	
Facilities Acquisition and Construction	7400	0.00	0.00	0.00	
Fiscal Services	7500	0.00	0.00	0.00	
Food Services	7600	39,370,124.96	39,370,124.96	802,718.40	2.04%
Central Services	7700	0.00	0.00	0.00	
Pupil Transportation Services	7800	0.00	0.00	0.00	
Operation of Plant	7900	0.00	0.00	0.00	
Maintenance of Plant	8100	0.00	0.00	0.00	
Administrative Tech Services	8200	0.00	0.00	0.00	
Community Services	9100	0.00	0.00	0.00	
Debt Service	9200	0.00	0.00	0.00	
Total Expenditures		39,370,124.96	39,370,124.96	802,718.40	2.04%
Excess (Deficiency) of Revenues Over (Under) Expenditures		(5,195,381.96)	(5,195,381.96)	(799,716.41)	
OTHER FINANCING SOURCES (USES)					
Long-term Debt Proceeds, Sales of Capital Assets, & Loss Recoverie		0.00	0.00	0.00	
Transfers In	3600	0.00	0.00	0.00	
Transfers Out	9700	0.00	0.00	0.00	
Total Other Financing Sources (Uses)		0.00	0.00	0.00	
Net Change in Fund Balances		(5,195,381.96)	(5,195,381.96)	(799,716.41)	
Fund Balances, Prior Year	2800	12,782,171.73	12,782,171.73	12,782,171.73	
Adjustment to Fund Balances	2891			<u>-</u>	
Fund Balances, Current Year	2700	7,586,789.77	7,586,789.77	11,982,455.32	

		Other Federal			
The School District of Osceola County					
Revenue & Expenditures - Budget And Actual	Account	Budgeted	Amounts	Actual	Percentage of
For the Fiscal Year through 07/31/2020	Number	Original	Current	Amounts	Current Budget
REVENUE					
Federal Direct	3100	4,335,201.49	4,335,201.49	0.00	0.00%
Federal Through State	3200	55,389,353.92	55,389,353.92	787,707.24	1.42%
State Sources	3300	0.00	0.00	0.00	
Local Sources	3400	0.00	0.00	0.00	
Total Revenues		59,724,555.41	59,724,555.41	787,707.24	1.32%
EXPENDITURES					
Current:					
Instruction	5000	38,538,274.19	38,538,274.19	371,880.37	0.96%
Pupil Personnel Services	6100	3,770,331.18	3,770,331.18	55,930.84	1.48%
Instructional Media Services	6200	266,779.71	266,779.71	7,748.08	2.90%
Instruction and Curriculum Development Services	6300	8,186,167.68	8,186,167.68	238,758.05	2.92%
Instructional Staff Training Services	6400	5,372,653.84	5,372,653.84	60,989.69	1.14%
Instruction Related Technology	6500	118,724.23	118,724.23	5,703.16	4.80%
Board	7100	0.00	0.00	0.00	
General Administration	7200	1,201,825.05	1,201,825.05	18,346.18	1.53%
School Administration	7300	7,592.17	7,592.17	0.00	0.00%
Facilities Acquisition and Construction	7400	0.00	0.00	0.00	
Fiscal Services	7500	0.00	0.00	0.00	
Food Services	7600	5,382.52	5,382.52	0.00	0.00%
Central Services	7700	648,895.22	648,895.22	25,596.66	3.94%
Pupil Transportation Services	7800	85,737.08	85,737.08	0.00	0.00%
Operation of Plant	7900	37,980.00	37,980.00	0.00	0.00%
Maintenance of Plant	8100	52,900.37	52,900.37	484.82	0.92%
Administrative Tech Services	8200	31,312.17	31,312.17	2,269.39	7.25%
Community Services	9100	1,400,000.00	1,400,000.00	0.00	0.00%
Debt Service	9200	0.00	0.00	0.00	
Total Expenditures		59,724,555.41	59,724,555.41	787,707.24	1.32%
Excess (Deficiency) of Revenues Over (Under) Expenditures		0.00	0.00	0.00	
OTHER FINANCING SOURCES (USES)					
Long-term Debt Proceeds, Sales of Capital Assets, & Loss Recoveries	3700	0.00	0.00	0.00	
Transfers In	3600	0.00	0.00	0.00	
Transfers Out	9700	0.00	0.00	0.00	
Total Other Financing Sources (Uses)		0.00	0.00	0.00	
Net Change in Fund Balances		0.00	0.00	0.00	
Fund Balances, Prior Year	2800	0.00	0.00	0.00	
Adjustment to Fund Balances	2891				
Fund Balances, Current Year	2700	0.00	0.00	0.00	

		CARES Act			
The School District of Osceola County					
Revenue & Expenditures - Budget And Actual	Account	Budgeted	Amounts	Actual	Percentage of
For the Fiscal Year through 07/31/2020	Number	Original	Current	Amounts	Current Budget
REVENUE					
Federal Direct	3100	46,354.89	46,354.89	0.00	0.00%
Federal Through State	3200	17,338,128.01	17,338,128.01	421,670.76	2.43%
State Sources	3300	0.00	0.00	0.00	
Local Sources	3400	0.00	0.00	0.00	
Total Revenues		17,384,482.90	17,384,482.90	421,670.76	2.43%
EXPENDITURES					
Current:					
Instruction	5000	16,495,164.19	16,495,164.19	409,014.32	2.48%
Pupil Personnel Services	6100	0.00	0.00	0.00	
Instructional Media Services	6200	0.00	0.00	0.00	
Instruction and Curriculum Development Services	6300	83,839.36	83,839.36	12,656.44	15.10%
Instructional Staff Training Services	6400	0.00	0.00	0.00	
Instruction Related Technology	6500	0.00	0.00	0.00	
Board	7100	0.00	0.00	0.00	
General Administration	7200	622,615.35	622,615.35	0.00	0.00%
School Administration	7300	0.00	0.00	0.00	
Facilities Acquisition and Construction	7400	0.00	0.00	0.00	
Fiscal Services	7500	0.00	0.00	0.00	
Food Services	7600	0.00	0.00	0.00	
Central Services	7700	0.00	0.00	0.00	
Pupil Transportation Services	7800	182,864.00	182,864.00	0.00	0.00%
Operation of Plant	7900	0.00	0.00	0.00	
Maintenance of Plant	8100	0.00	0.00	0.00	
Administrative Tech Services	8200	0.00	0.00	0.00	
Community Services	9100	0.00	0.00	0.00	
Debt Service	9200	0.00	0.00	0.00	
Total Expenditures		17,384,482.90	17,384,482.90	421,670.76	2.43%
Excess (Deficiency) of Revenues Over (Under) Expenditures		0.00	0.00	0.00	
OTHER FINANCING SOURCES (USES)					
Long-term Debt Proceeds, Sales of Capital Assets, & Loss Recoveries		0.00	0.00	0.00	
Transfers In	3600	0.00	0.00	0.00	
Transfers Out	9700	0.00	0.00	0.00	
Total Other Financing Sources (Uses)		0.00	0.00	0.00	
Net Change in Fund Balances		0.00	0.00	0.00	
Fund Balances, Prior Year	2800	0.00	0.00	0.00	
Adjustment to Fund Balances	2891				
Fund Balances, Current Year	2700	0.00	0.00	0.00	

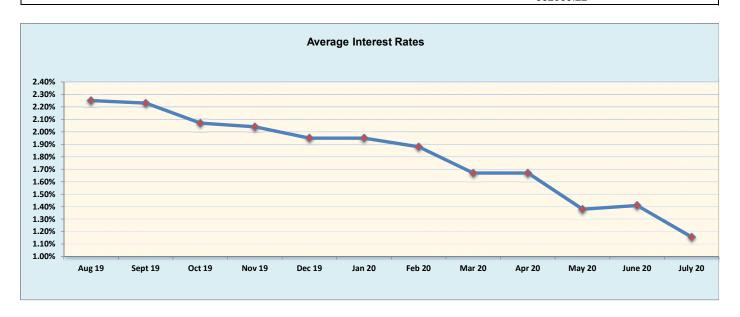
		Health Insurance			
The School District of Osceola County					
Revenue & Expenditures - Budget And Actual	Account	Budgeted	Amounts	Actual	Percentage of
For the Fiscal Year through 07/31/2020	Number	Original	Current	Amounts	Current Budget
REVENUE					
Federal Direct	3100	0.00	0.00	0.00	
Federal Through State	3200	0.00	0.00	0.00	
State Sources	3300	0.00	0.00	0.00	
Local Sources	3400	59,654,800.00	59,654,800.00	39,014.47	0.07%
Total Revenues		59,654,800.00	59,654,800.00	39,014.47	0.07%
EXPENDITURES					
Current:					
Instruction	5000	0.00	0.00	0.00	
Pupil Personnel Services	6100	0.00	0.00	0.00	
Instructional Media Services	6200	0.00	0.00	0.00	
Instruction and Curriculum Development Services	6300	0.00	0.00	0.00	
Instructional Staff Training Services	6400	0.00	0.00	0.00	
Instruction Related Technology	6500	0.00	0.00	0.00	
Board	7100	0.00	0.00	0.00	
General Administration	7200	0.00	0.00	0.00	
School Administration	7300	0.00	0.00	0.00	
Facilities Acquisition and Construction	7400	110,000.00	110,000.00	0.00	
Fiscal Services	7500	0.00	0.00	0.00	
Food Services	7600	0.00	0.00	0.00	
Central Services	7700	0.00	0.00	0.00	
Pupil Transportation Services	7800	0.00	0.00	0.00	
Operation of Plant	7900	0.00	0.00	0.00	
Maintenance of Plant	8100	0.00	0.00	0.00	
Administrative Tech Services	8200	0.00	0.00	0.00	
Community Services	9100	0.00	0.00	0.00	
Debt Service	9200	0.00	0.00	0.00	
Proprietary Expenses	9900	56,579,000.00	56,579,000.00	4,769,224.54	8.43%
Total Expenditures		56,689,000.00	56,689,000.00	4,769,224.54	8.41%
Excess (Deficiency) of Revenues Over (Under) Expenditures		2,965,800.00	2,965,800.00	(4,730,210.07)	
OTHER FINANCING SOURCES (USES)					
Long-term Debt Proceeds, Sales of Capital Assets, & Loss Recoveries	3700	0.00	0.00	0.00	
Transfers In	3600	0.00	0.00	0.00	
Transfers Out	9700	0.00	0.00	0.00	
Total Other Financing Sources (Uses)		0.00	0.00	0.00	
Change in Net Assets		2,965,800.00	2,965,800.00	(4,730,210.07)	
Net Assets, Prior Year	2800	10,250,945.32	10,250,945.32	10,250,945.32	
Adjustment to Net Assets	2891				
Net Assets, Current Year	2700	13,216,745.32	13,216,745.32	5,520,735.25	

		Casualty Loss					
The School District of Osceola County							
Revenue & Expenditures - Budget And Actual	Account	Budgeted	Amounts	Actual	Percentage of		
For the Fiscal Year through 07/31/2020	Number	Original	Current	Amounts	Current Budget		
REVENUE							
Federal Direct	3100	0.00	0.00	0.00			
Federal Through State	3200	0.00	0.00	0.00			
State Sources	3300	0.00	0.00	0.00			
Local Sources	3400	5,031,809.00	5,031,809.00	0.00	0.00%		
Total Revenues		5,031,809.00	5,031,809.00	0.00	0.00%		
EXPENDITURES							
Current:							
Instruction	5000	0.00	0.00	0.00			
Pupil Personnel Services	6100	0.00	0.00	0.00			
Instructional Media Services	6200	0.00	0.00	0.00			
Instruction and Curriculum Development Services	6300	0.00	0.00	0.00			
Instructional Staff Training Services	6400	0.00	0.00	0.00			
Instruction Related Technology	6500	0.00	0.00	0.00			
Board	7100	0.00	0.00	0.00			
General Administration	7200	0.00	0.00	0.00			
School Administration	7300	0.00	0.00	0.00			
Facilities Acquisition and Construction	7400	0.00	0.00	0.00			
Fiscal Services	7500	0.00	0.00	0.00			
Food Services	7600	0.00	0.00	0.00			
Central Services	7700	0.00	0.00	0.00			
Pupil Transportation Services	7800	0.00	0.00	0.00			
Operation of Plant	7900	0.00	0.00	0.00			
Maintenance of Plant	8100	0.00	0.00	0.00			
Administrative Tech Services	8200	0.00	0.00	0.00			
Community Services	9100	0.00	0.00	0.00			
Debt Service	9200	0.00	0.00	0.00			
Proprietary Expenses	9900	5,031,809.00	5,031,809.00	674,352.74	13.40%		
Total Expenditures		5,031,809.00	5,031,809.00	674,352.74	13.40%		
Excess (Deficiency) of Revenues Over (Under) Expenditures		0.00	0.00	(674,352.74)			
OTHER FINANCING SOURCES (USES)							
Long-term Debt Proceeds, Sales of Capital Assets, & Loss Recoveries	3700	0.00	0.00	0.00			
Transfers In	3600	0.00	0.00	0.00			
Transfers Out	9700	0.00	0.00	0.00			
Total Other Financing Sources (Uses)		0.00	0.00	0.00			
Change in Net Assets		0.00	0.00	(674,352.74)			
Net Assets, Prior Year	2800	3,688,394.26	3,688,394.26	3,688,394.26			
Adjustment to Net Assets	2891						
Net Assets, Current Year	2700	3,688,394.26	3,688,394.26	3,014,041.52			

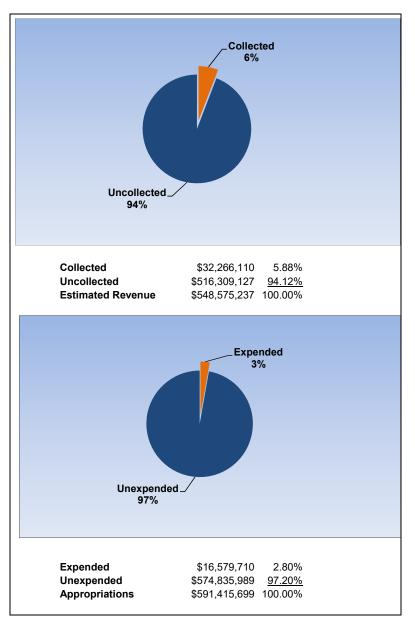
Investment Summary July 2020

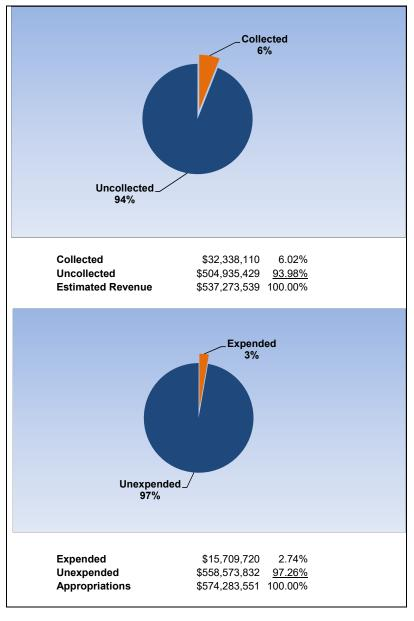
-		Interest Rate		
Cash Equivalents:				
State Board of Administration (SBA) Florida Prime	\$	44,196,764		0.43%
Florida PALM	\$	47,658,009		0.37%
Money Market	\$	545,229		1.70%
Total Cash Equivalents			\$ 92,400,003	
Investments:				
Sinking Fund (QSCB)	\$	23,544,084		1.91%
Investment - Surplus	\$	153,582,053		1.70%
Investment-FIT	\$	65,426,383		0.67%
SBE Debt Service (CO&DS) Fund	\$	56,002		1.01%
Total Investments			\$ 242,608,521	
Total/Average - Cash Equivalents and Investments			\$ 335,008,524	1.16%

332063.22

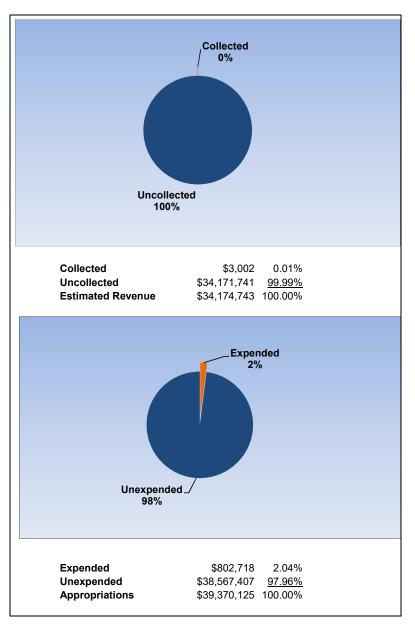


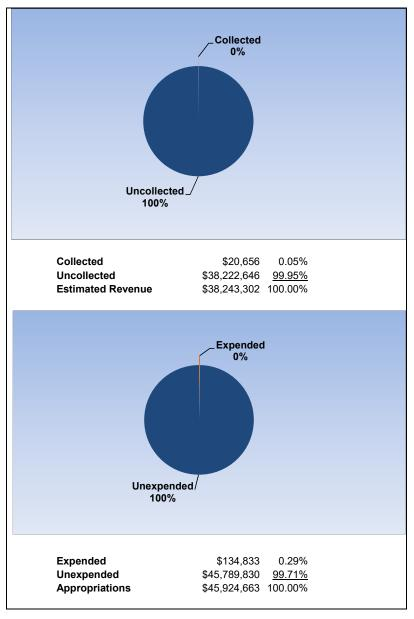
General Fund



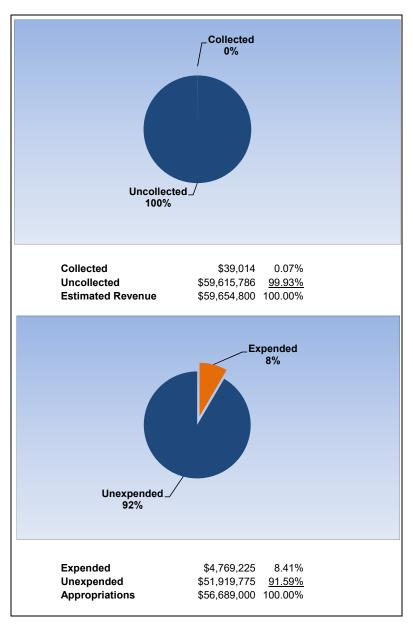


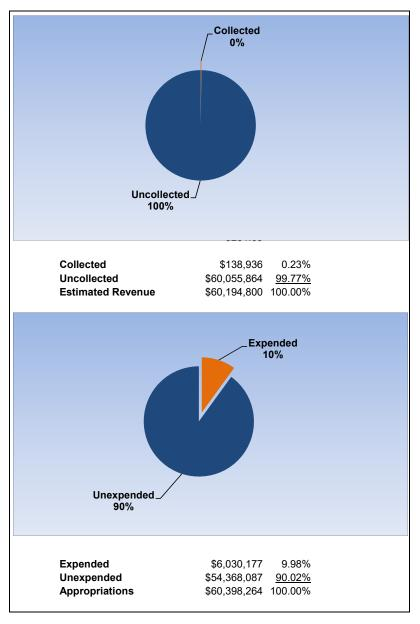
School Nutrition Services





Health Insurance Fund





Property Casualty Loss Fund

